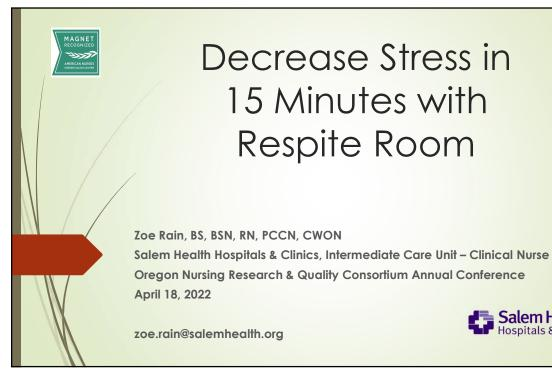
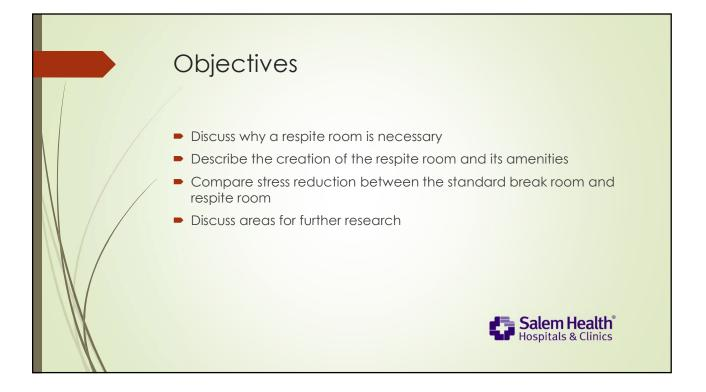
Salem Health Hospitals & Clinics



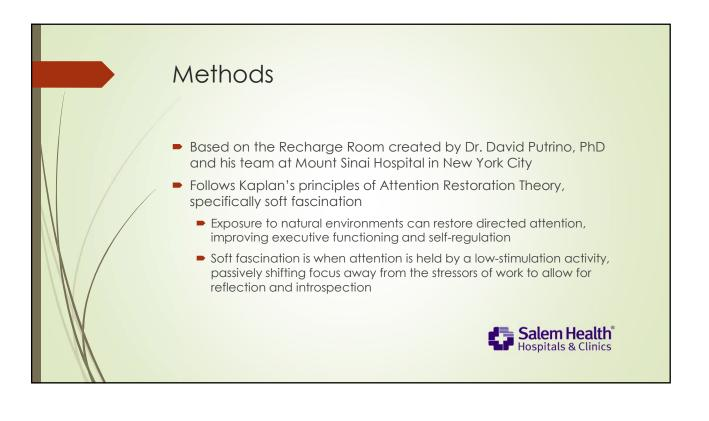


1

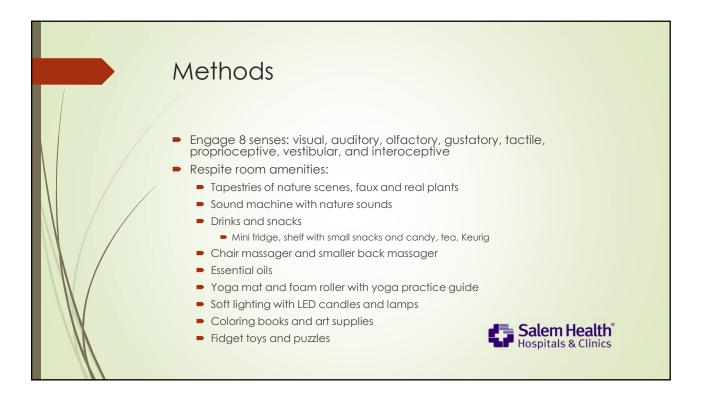












Methods

- Items obtained mostly through donations from the community and staff
 - Unit budget of \$370
 - Continued stocking of drinks and snacks funded by staff donations and collecting cans on the unit
- Estimated cost if items were all purchased new (not including consumables): \$1,300







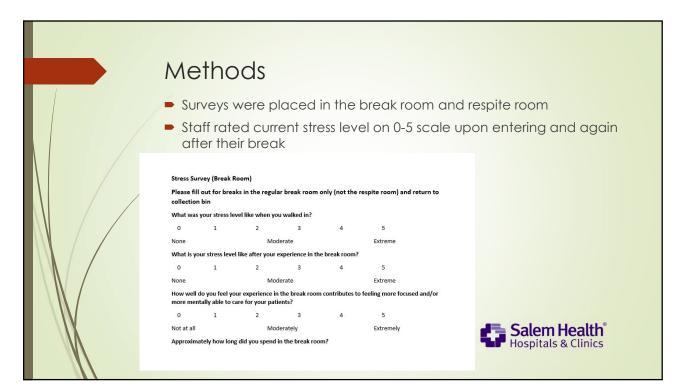














T-Test										
	dependent Samples Te	st - April 3, 202	2							
				Independ	lent Sample	es Test				
		Levene's Test f	Levene's Test for Equality of Variances t-test for Equality of Means							
1					;		Mean	Std. Error	95% Confidence Interval of the Difference	
		F	Sig.	t	df	Sig. (2-tailed)	Difference	Difference	Lower	Upper
PostStress		3.706	.058	9.156	78	.000	1.762	.192	1.379	2.145
	Equal variances not assumed			9.211	77.981	.000	1.762	.191	1.381	2.143
PreStress	Equal variances assumed	.312	.578	587	78	.559	114	.194	- 501	.273
	Equal variances not assumed			590	77.978	.557	114	.193	499	.271
/	a).									
Onew Oneway	ay - ANOVA - April 3, 2	022 ANC	OVA .			•	-			
		2.00000		ean Square	F	Sig	1			
	- ANOVA - April 3, 2	ANC Sum of		ean Square 61.931	F 83.83		_			
Oneway	- ANOVA - April 3, 2	ANC Sum of Squares	df M							
Oneway	- ANOVA - April 3, 2 s Between Groups Within Groups Total	ANC Sum of Squares 61.931	df M	61.931	83.83	.000		- Col		-141-8
Oneway	- ANOVA - April 3, 2 s Between Groups Within Groups Total Between Groups	Sum of Squares 61.931 57.619 119.550 .259	df M 1 78 79 1	61.931 .739 .259		.000		Sal	em Hea	alth
Oneway	- ANOVA - April 3, 2 s Between Groups Within Groups Total	Sum of Squares 61.931 57.619 119.550	df M 1 78 79	61.931 .739	83.83	.000	<	Sal	em Hea	alth [®]



